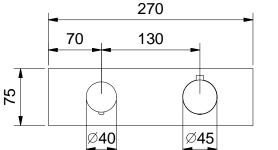
fantini LAMÉ concealed thermostatic triple outlet

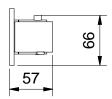
shower valve

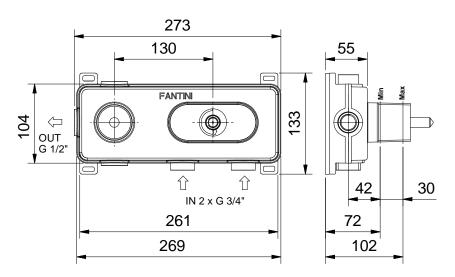
Fantini designed with a solid body featuring a sleek spout and thin handle, slightly curved in shape. These elements fit together thanks to its smooth design and harmonious proportions. The outcome is a versatile contemporary product.

material finish min. required pressure brass bodied chrome Pressure (bar) - flow rate (l/min) 0.5 -7.6 1 - 15.43 2 - 18.87 3 - 21.91 4 - 24.58









Tap Shop For more information please visit www.tapshop.co.uk Specifications / dimensions subject to manufacturing tolerances